



Locks & File Frame for wood furniture & cabinets



Welcome to CompX Timberline



What are we all about?

Locks for Wood Furniture and Cabinets

We can lock desks, credenzas, files, store fixtures, lockers, and cabinets of all types.

File Frame System for Hanging Files

Completely engineered, attractive system which maximizes filing capabilities.

StealthLock®

The 1st Keyless, Invisible Cabinet Locking System

Made in the USA

Manufactured and assembled in Grayslake, IL.

High Quality & Great Service

All locks are made from the finest materials ... Our customer service is the best!

Next Day Shipment



Want Samples?
Need Help?
Don't See What You Need?

Call Us Today 1-800-LOCKBAR or Email Us at

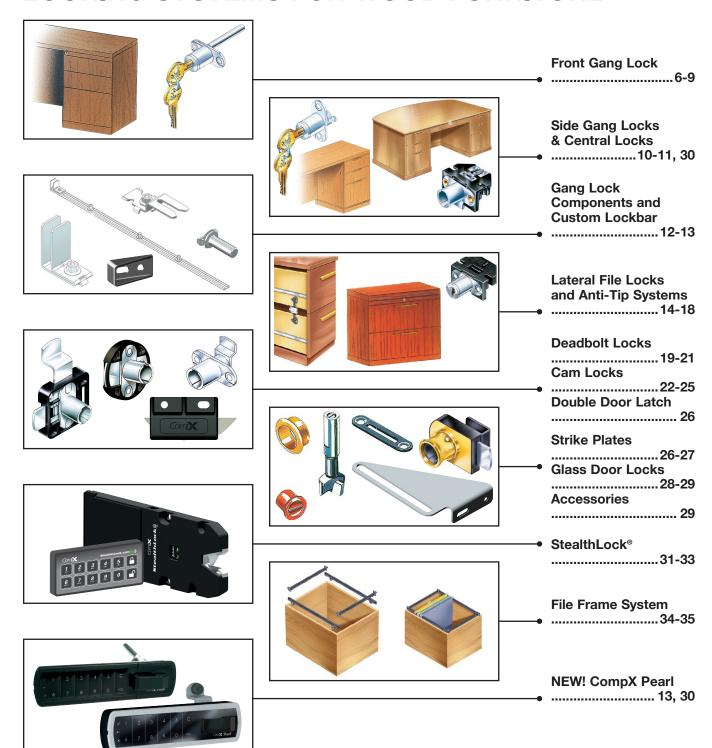
timberlineorders@compx.com







LOCKING SYSTEMS FOR WOOD FURNITURE



Lock Finishes:







Old English



Black LP-300



Statuary Bronze LP-400



Polished Brass LP-500



Satin Nickel LP-700



White LP-800

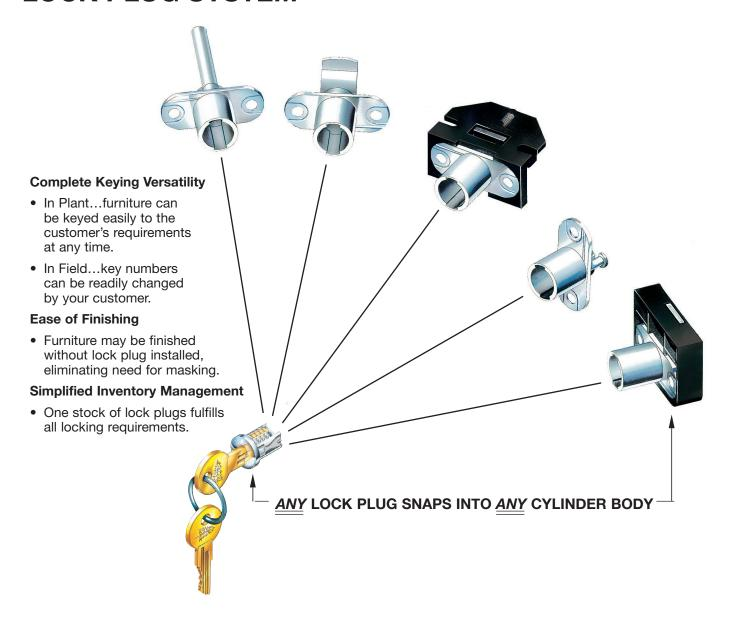
Lock Features:

- Small Diameter
- High Quality/Long Life
- 5 Disk Tumbler Lock Plug
- Solid Brass Keys
- Numbered on Face & Keys
- Over 500 Changes
- Master-Keyed
- Removable Lock Plug





TIMBERLINE REMOVABLE LOCK PLUG SYSTEM

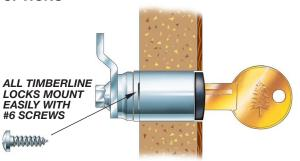


Lock Plug + Cylinder Body = Assembled Lock



A change tool (P/N KY-500) is required to remove plugs. A firm clockwise turn removes the plug.

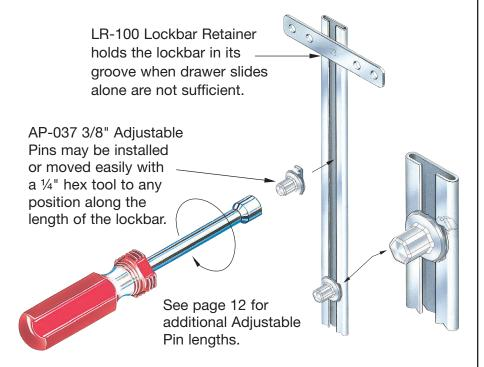
WHEN ASSEMBLED, MOST TIMBERLINE LOCKS ARE DESIGNED FOR MOUNTING IN 3/4" OR 1" PANELS ... CHECK PRODUCT REQUIRED FOR APPLICATION OPTIONS





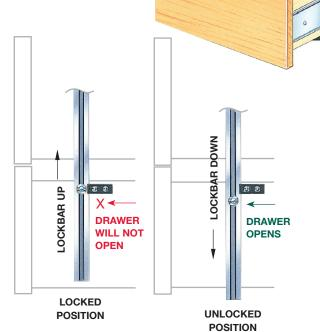


ADJUSTABLE PIN INSTALLATION



DRAWER LOCKING

DC-500 Drawer Locking Clips provide the preferred method of locking drawers with ½" drawer side clearance.



When used with the AP-037 3/8" Adjustable Pin, a strong, rigid lock is provided.

See page 12 for Drawer Clips designed for ¾" or ¾" drawer side clearance and for undermount slides.

LOCKBAR PART NUMBERS AND SIZING

CompX Timberline Lockbar is ordered cut to the length needed. Cut to length Lockbar reduces labor and scrap and also improves quality / function of the gang and central lock systems.

Part Number LB-120: Lockbar with a length 6.000" – 17.999"

Part Number LB-240: Lockbar with a length 18.000" – 29.999"

Part Number LB-360: Lockbar with a length 30.000" – 41.999"

Part Number LB-480: Lockbar with a length 42.000" – 53.999"

When ordering the length of Lockbar, note the correct CompX Timberline part number on the purchase order.

Example: LB-240 - 22.500."

To choose the correct length of Lockbar, CompX Timberline recommends interior cabinet height (-) minus 1.000:





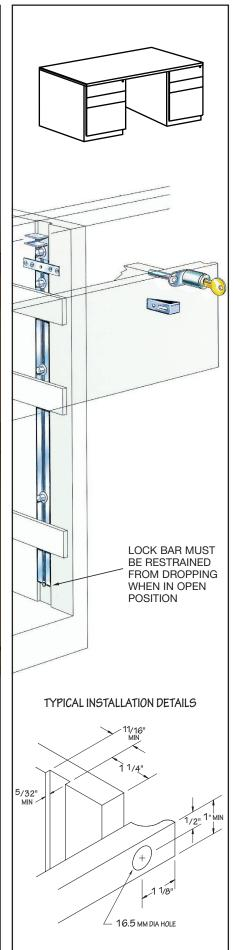
SYSTEM 101

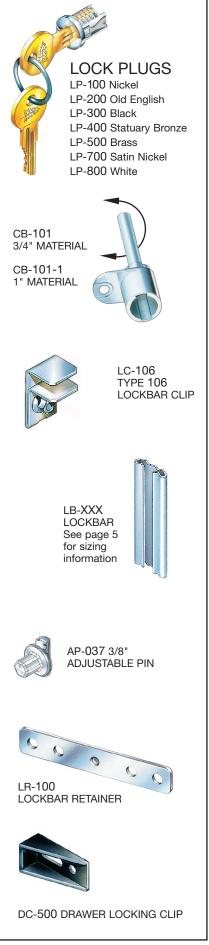
FRONT MOUNTED GANG LOCK FOR MULTIPLE DRAWERS

- LOCK MOUNTED IN DRAWER FRONT
- MINIMIZES INTERFERENCE WITH HANGING FILES



- FULL 1/2" LOCKBAR THROW
- FITS WITHIN 1/2" DRAWER SLIDE CLEARANCE
- MINIMAL MACHINING REQUIRED:
 - HOLE FOR LOCK
 - GROOVE FOR LOCKBAR
- SEE PAGE 12 WHEN USING SLIDES OTHER THAN 1/2"

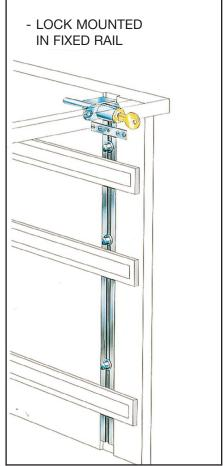


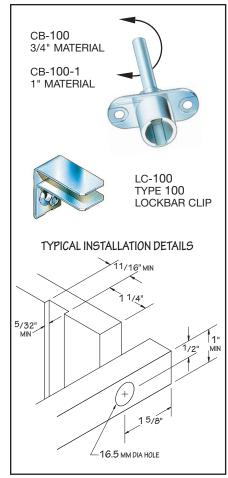





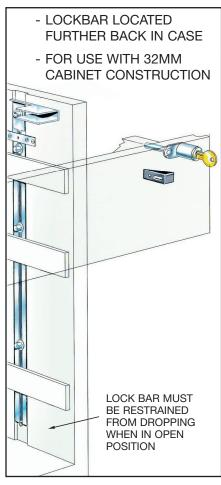


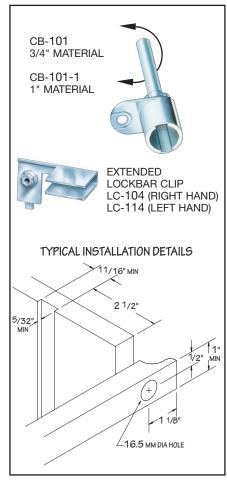




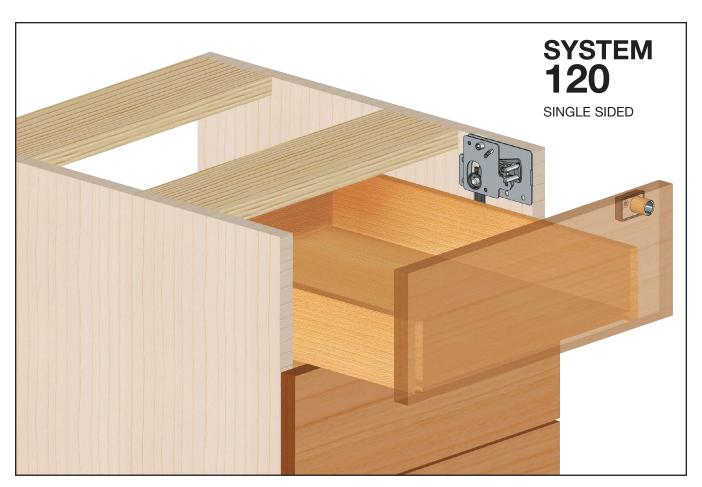








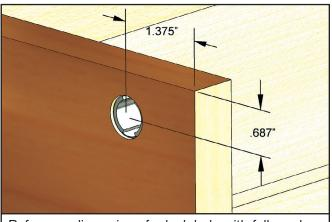








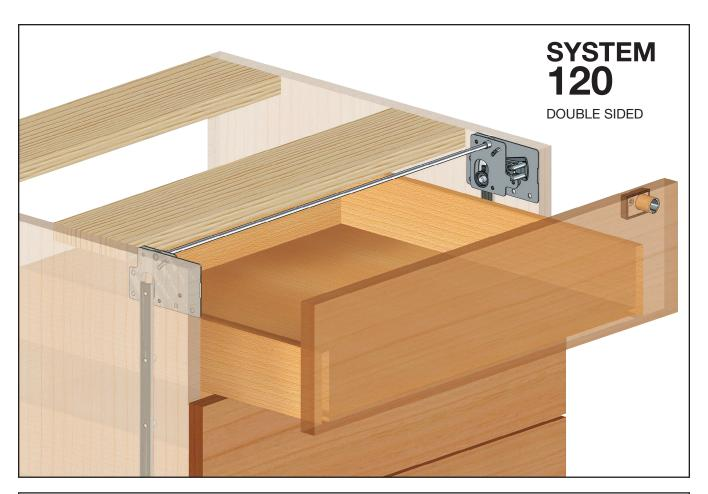
Assure-Sync feature keeps the lock and actuator position synchronized. Low profile pin cam keeps lock from interfering with the drawer box.

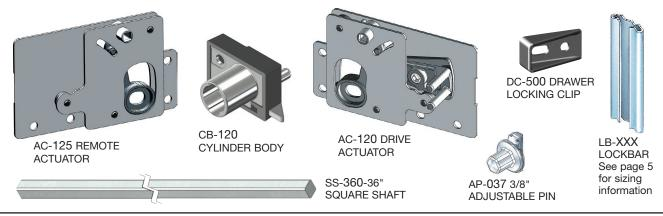


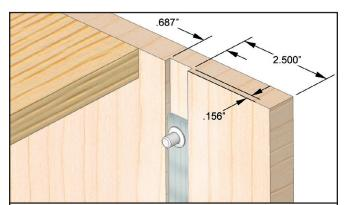
Reference dimensions for lock hole with full overlay drawer and 3/4" end panel.



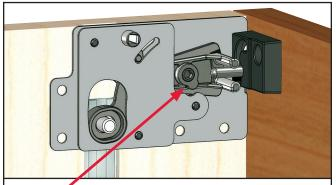








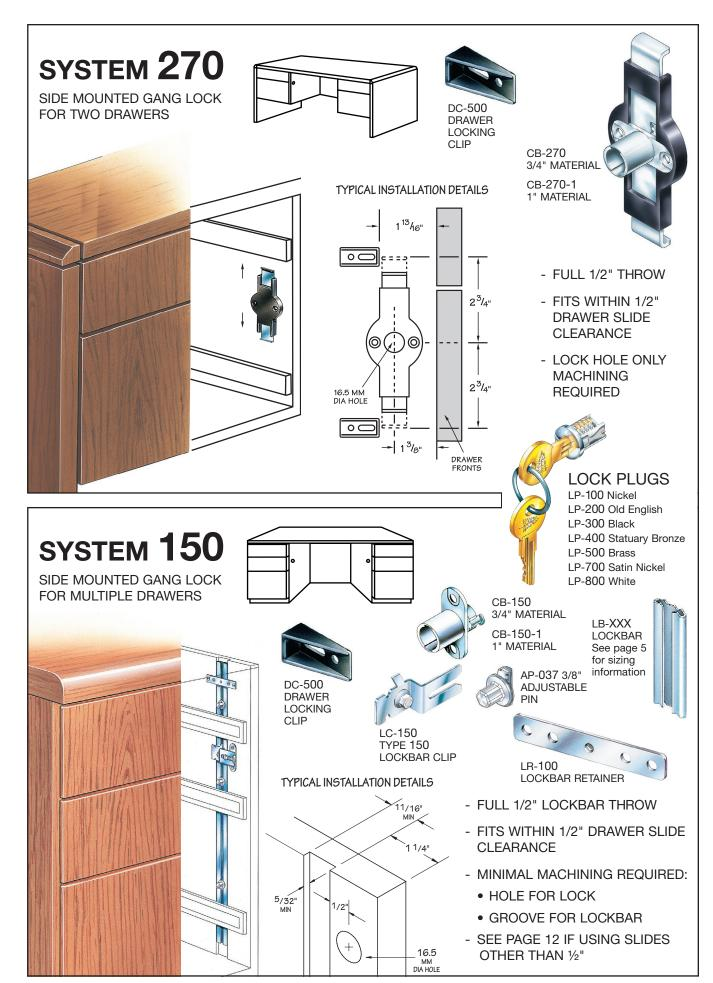
Reference dimensions for end panel with full overlay drawer. Lockbar location is the same for the AC-120 & AC-125 actuators.



Lock arm adjusts vertically +/- 3/16" for ease of alignment. Lock arm adjusts with 5/32" hex wrench. Low profile actuator fits within 1/2" drawer suspension.



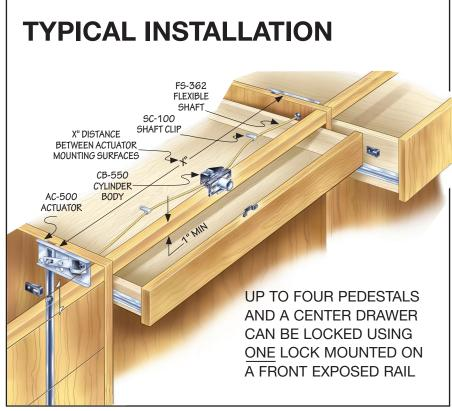


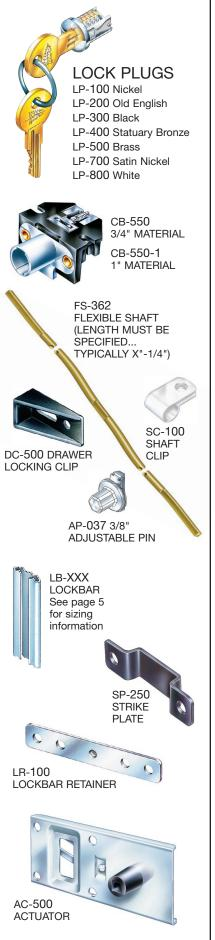










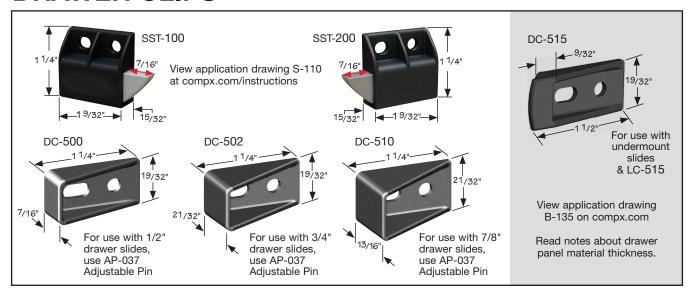





ADJUSTABLE PINS



DRAWER CLIPS



CUSTOM LOCKBARS



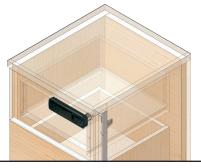




NEW! COMPX PEARL FOR GANG LOCKING

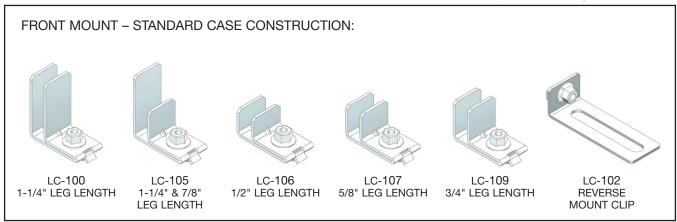
- Allows keyless control of gang lock SYS-100, 101 and 104
- For application drawings, see B-145 on compx.com
- See page 30 for more information about CompX Pearl

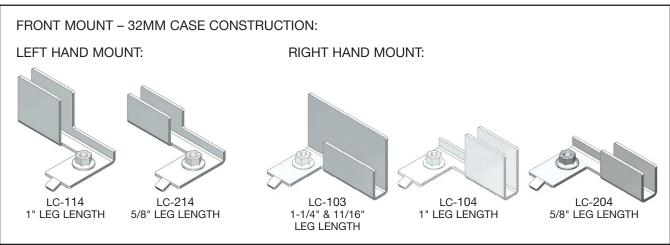


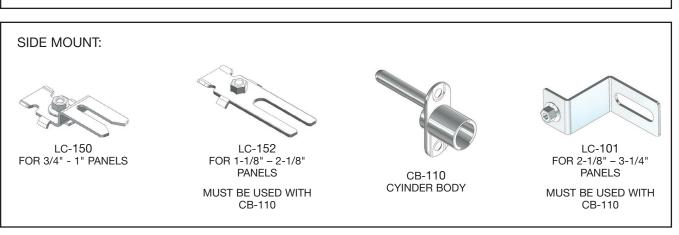


LOCKBAR CLIPS

For more information and installation specifications for Lockbar Clips, visit *compx.com/instructions* and view the CompX Timberline Application Drawings B-100 – C-115











ANTI-TIP INTERLOCK **SYSTEM 400**

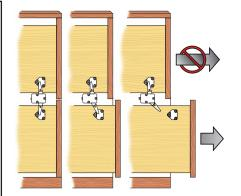
2-DRAWER LATERAL (NO LOCK)



ANTI-TIP INTERLOCK SYSTEM 400

3-DRAWER BOX, BOX, FILE (NO LOCK)





WHEN EITHER DRAWER IS PULLED OPEN, THE DRAWER CLIP ON THAT DRAWER MOVES THE SNAPPER INTO A LOCKED POSITION. THIS PREVENTS ANY FURTHER DRAWERS FROM BEING OPENED.

- Prevents more than one drawer from being opened at a time
- Meets BIFMA standards for strength and durability
- All components are surface mounted
- Wide tolerance accommodation
- Easy to mount and low cost
- Accommodates 1/2" or 3/4" drawer slide clearance



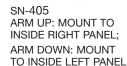




ARM UP: MOUNT TO INSIDE LEFT PANEL; ARM DOWN: MOUNT TO INSIDE RIGHT PANEL

For more information and installation specifications for System 400, visit http://compx.com/instructions and view CompX Timberline Application Drawing F-120







DC-400 DRAWER CLIP



DC-410 NARROW DRAWER CLIP FOR 1/2" DRAWER **SLIDES**

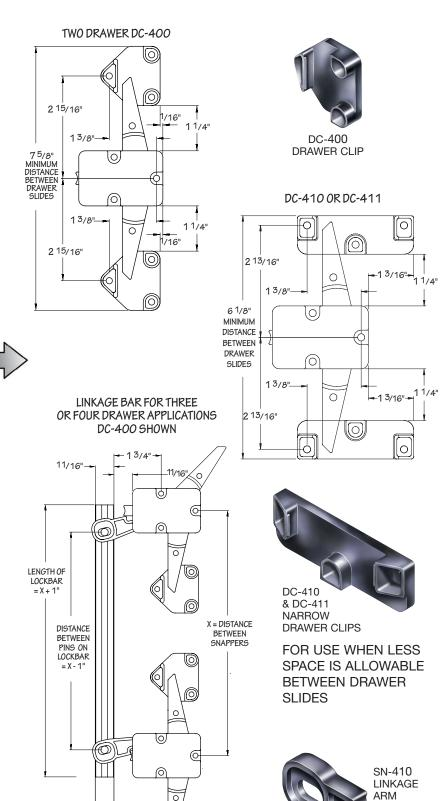
NARROW DRAWER CLIP FOR 3/4" DRAWER SLIDES






ANTI-TIP INTERLOCK SYSTEM 400 3 OR 4-DRAWER LATERAL (NO LOCK)

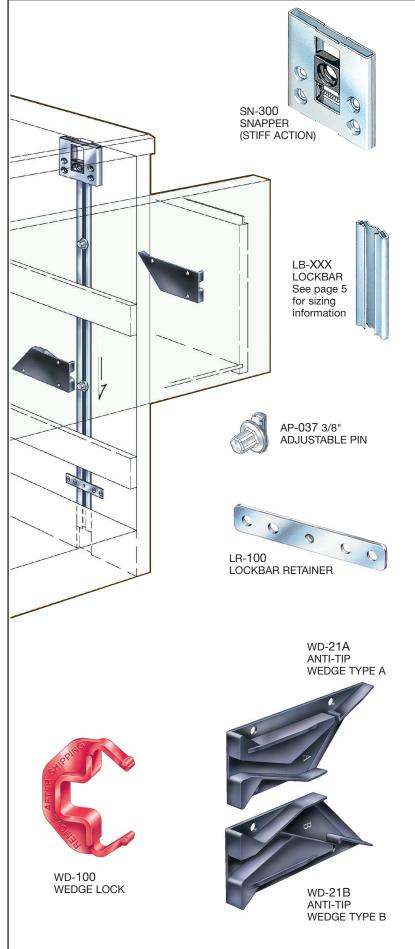
TYPICAL INSTALLATION DETAILS





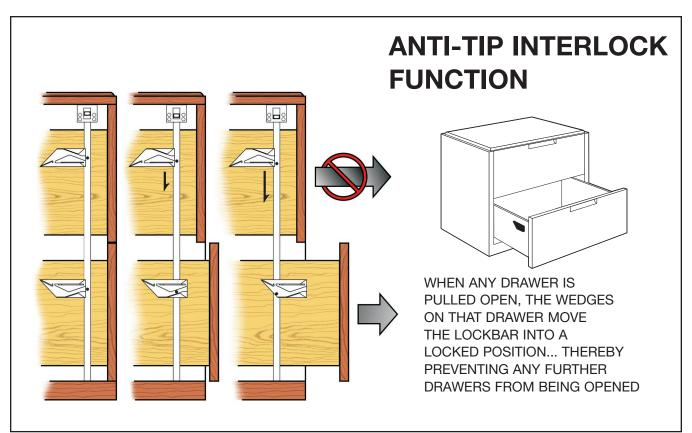


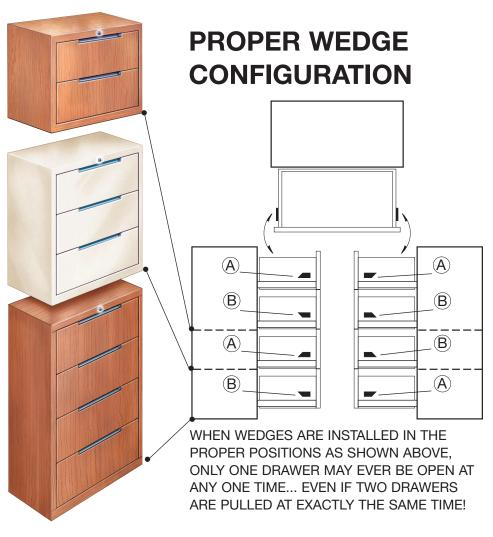














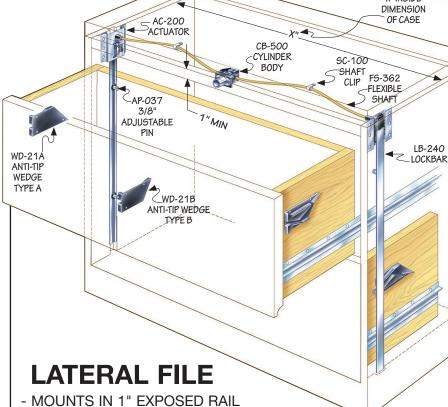


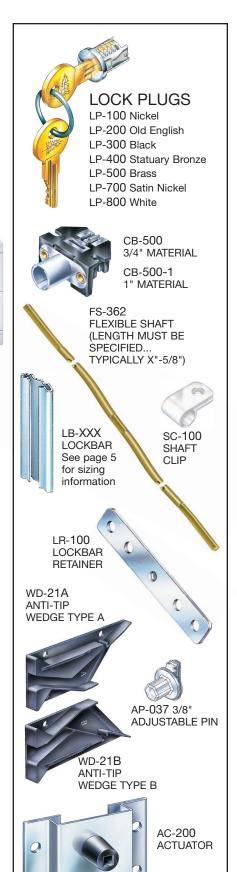


LATERAL FILE LOCK/INTERLOCK SYSTEM 300

LOCKS WIDE DRAWERS ON BOTH SIDES AND PROVIDES ANTI-TIP INTERLOCK









OF FILE UNIT

- SEE PROPER WEDGE

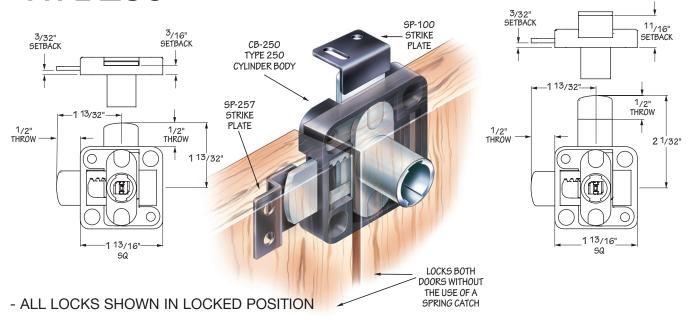
- ANTI-TIP INTERLOCK HELPS
PREVENT ACCIDENTAL TIPPING

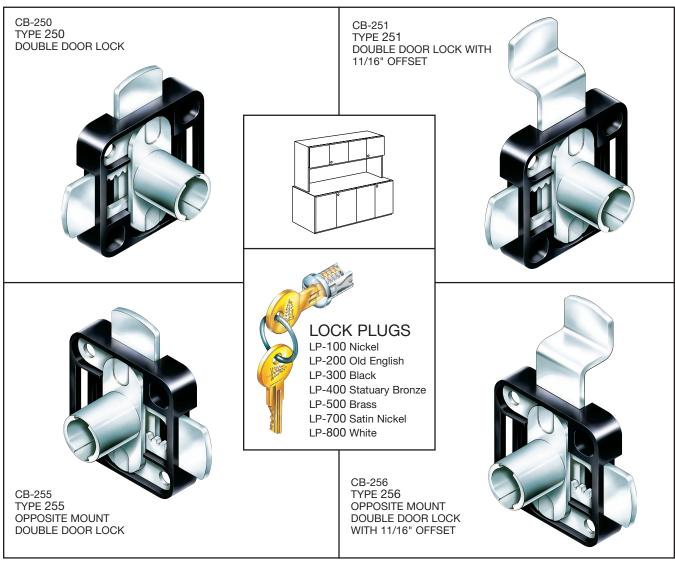
CONFIGURATION ON PAGE 14



DOUBLE DOOR LOCK TYPE 250

- REQUIRES 16.5 MM DIAMETER HOLE
- MOUNTS IN 3/4" MATERIAL









DEADBOLT LOCKS HORIZONTAL MOUNT



CB-230 3/4" MATERIAL CB-230-1 1" MATERIAL



CB-231 3/4" MATERIAL CB-231-1 1" MATERIAL



SP-250 STRIKE **PLATE**



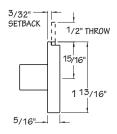
CB-232 3/4" MATERIAL CB-232-1 1" MATERIAL

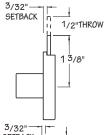


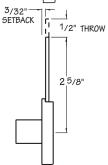
CB-234 3/4" MATERIAL CB-234-1 1" MATERIAL

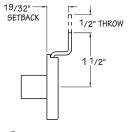


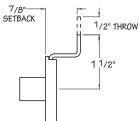
CB-235 3/4" MATERIAL CB-235-1 1" MATERIAL











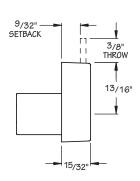
- TWO STYLES AVAILABLE
- REQUIRES 16.5 MM DIAMETER HOLE
- ATTRACTIVE TOUGH NYLON HOUSING
- MOUNTS IN 3/4" OR 1" MATERIAL





CB-280 3/4" MATERIAL

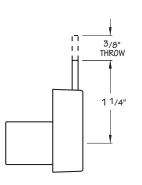




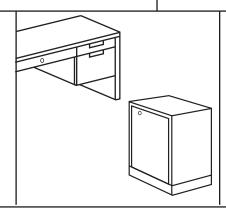


CB-281 3/4" MATERIAL

CB-281-1 1" MATERIAL













DEADBOLT LOCKS VERTICAL MOUNT

- TWO STYLES AVAILABLE
- REQUIRES 16.5 MM DIAMETER HOLE
- ATTRACTIVE TOUGH NYLON HOUSING
- MOUNTS IN 3/4" OR 1" MATERIAL



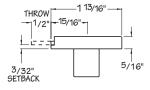








CB-240 3/4" MATERIAL CB-240-1 1" MATERIAL

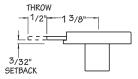




THROW — 13/16" — 15/32" — 15/3



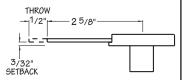
CB-241 3/4" MATERIAL CB-241-1 1" MATERIAL



CB-290 3/4" MATERIAL CB-290-1 1" MATERIAL



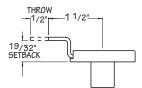
CB-242 3/4" MATERIAL CB-242-1 1" MATERIAL







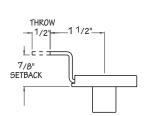
CB-244 3/4" MATERIAL CB-244-1 1" MATERIAL



CB-291 3/4" MATERIAL CB-291-1 1" MATERIAL



CB-245 3/4" MATERIAL CB-245-1 1" MATERIAL









CAM LOCK CYLINDER BODY

- 90° ROTATION
- REQUIRES 16.5 MM DIAMETER HOLE
- MOUNTS IN 3/4" MATERIAL

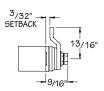


90° ROTATION

HORIZONTAL MOUNT





























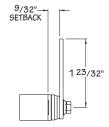




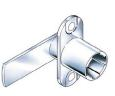


CB-087











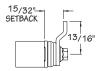
LP-100 Nickel LP-200 Old English LP-300 Black

LP-400 Statuary Bronze LP-500 Brass

LP-700 Satin Nickel LP-800 White

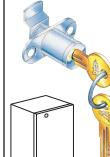
CB-085









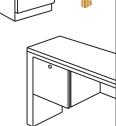


CB-088



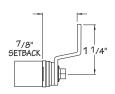






CB-089



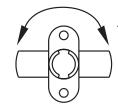






CAM LOCK CYLINDER BODY

- 180° ROTATION
- REQUIRES 16.5 MM DIAMETER HOLE
- MOUNTS IN 3/4" OR 1" MATERIAL



180° ROTATION

HORIZONTAL MOUNT



CB-180 3/4" MATERIAL CB-180-1 1" MATERIAL



9/16

VERTICAL MOUNT



CB-190 3/4" MATERIAL CB-190-1 1" MATERIAL



CB-183 3/4" MATERIAL CB-183-1 1" MATERIAL





CB-193 3/4" MATERIAL CB-193-1 1" MATERIAL



CB-184 3/4" MATERIAL CB-184-1 1" MATERIAL

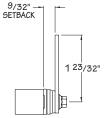




CB-194 3/4" MATERIAL CB-194-1 1" MATERIAL



CB-187 3/4" MATERIAL CB-187-1 1" MATERIAL





CB-197 3/4" MATERIAL CB-197-1 1" MATERIAL



CB-185 3/4" MATERIAL CB-185-1 1" MATERIAL





CB-195 3/4" MATERIAL CB-195-1 1" MATERIAL



CB-188 3/4" MATERIAL CB-188-1 1" MATERIAL

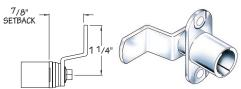




CB-198 3/4" MATERIAL CB-198-1 1" MATERIAL



CB-189 3/4" MATERIAL CB-189-1 1" MATERIAL

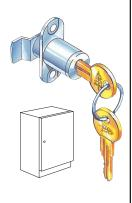


CB-199 3/4" MATERIAL CB-199-1 1" MATERIAL NOTE:
CAM LOCKS
MUST BE
INSTALLED SO
THAT THEY
LOCK IN THE
COUNTERCLOCKWISE
POSITION!



LOCK PLUGS

LP-100 Nickel LP-200 Old English LP-300 Black LP-400 Statuary Bronze LP-500 Brass LP-700 Satin Nickel LP-800 White

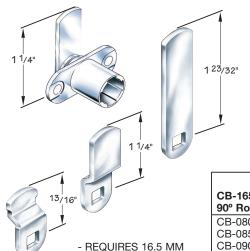








CAM LOCK KITS CB-165, CB-168, CB-169



Application - Universal lock for either doors or drawers. Each kit contains a variety of easily switched cams to accommodate most locking situations.

Operation - 90° or 180° cam rotation. Counter clockwise to lock.

Keying - Order lock plug separately.

Packaging - Cylinder supplied with two straight and two bent cams. Bent cams have setback of 15/32". Cam plates are zinc plated.

These Kits will Replace the Following Timberline Cam Locks:

CB-165 90° Rotatio	n		CB-168 180° Rota (Horizonta		CB-169 180° Rota (Vertical)	tion
CB-080	CB-083	CB-084	CB-180	CB-183	CB-190	CB-193
CB-085	CB-087	CB-088	CB-184	CB-185	CB-194	CB-195
CB-090	CB-093	CB-094	CB-187	CB-188	CB-197	CB-198
CB-095	CB-097	CB-098				
ı			I		1	

1 23/32

THREADED BARREL CAM LOCK KIT

DIAMETER HOLE

CB-141 – Nickel Plated Cylinder CB-143 – Black Plated Cylinder (shown)

Application – Universal type lock for either doors or drawers. Kit will accommodate most locking applications for material thickness 1/16" – 1/2". Requires 3/4" mounting hole.

Industry-standard Double D hole can be used in metal applications.

Operation – 90 degree cam rotation. Counter clockwise to lock.

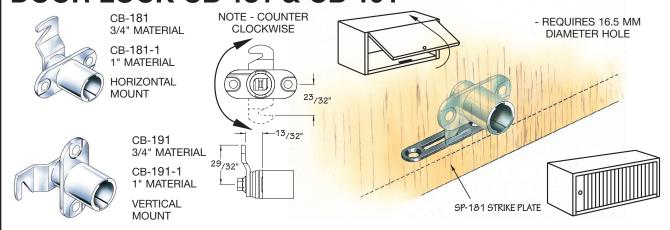
Keying – Order lock plugs separately.

Packaging Contents – Cylinder supplied with one straight cam, two bent cams, flange nut, hex nut and spur washer. Cam plates are zinc plated.



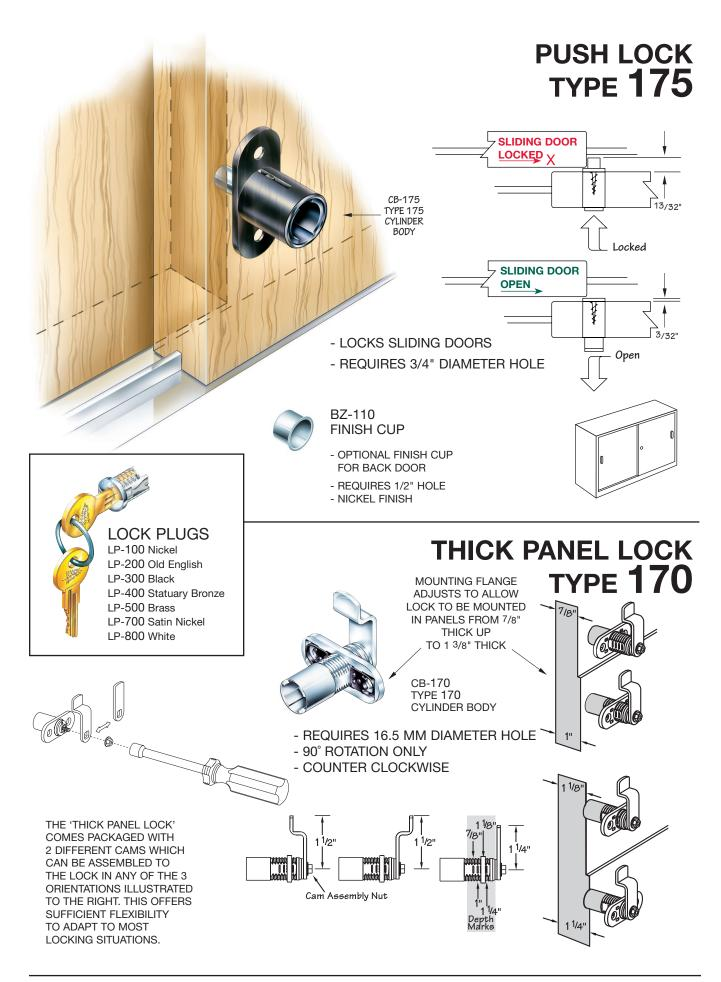


FLIPPER/TAMBOUR DOOR LOCK CB 181 & CB 191













DOUBLE DOOR LATCH



EASY TO INSTALL AND CAN WORK WITH ANY STYLE OF CABINET LOCK NOTE: DEPENDING ON SIZE OF CABINET, TWO LATCHES (ONE AT TOP AND ONE AT BOTTOM) MIGHT BE REQUIRED

Lock Placement	Top Mount Kit	Bottom Mount Kit
Lock on	DL-200 Black Finish	DL-300 Black Finish
Right Door	DL-200-W White Finish	DL-300-W White Finish
Lock on	DL-300 Black Finish	DL-200 Black Finish
Left Door	DL-300-W White Finish	DL-200-W White Finish

Watch the Double Door Latch video at compx.com/ddl

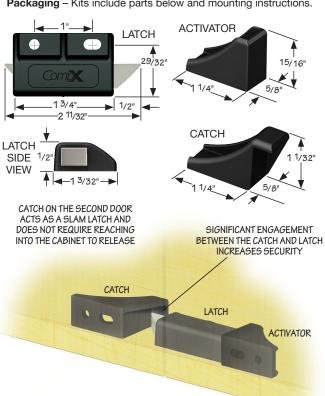
Patented.

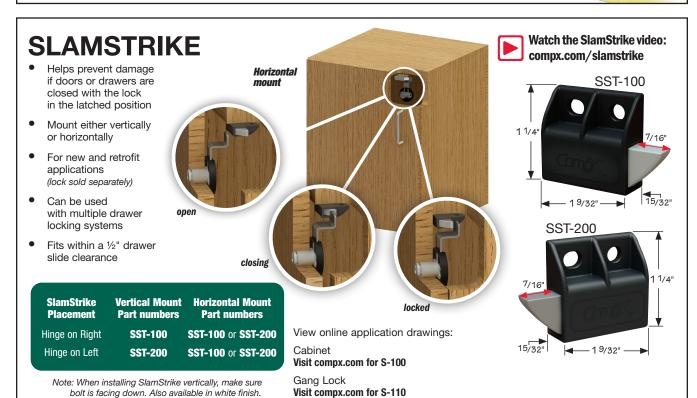
Application - Allows two or three point locking for standard or wardrobe double door cabinets.

Operation - Secures doors with deadbolt or cam locks. Either door can be closed at anytime.

Finish - Black (shown) or White.

Packaging – Kits include parts below and mounting instructions.







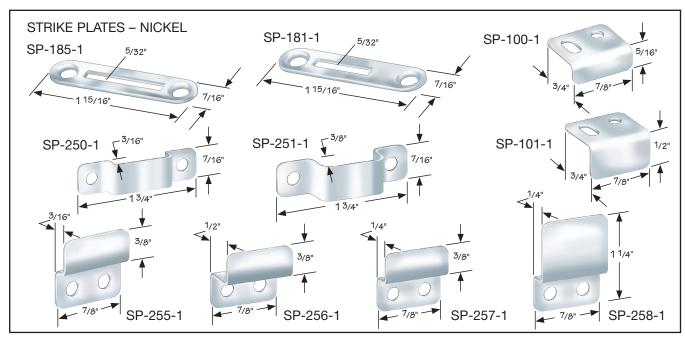


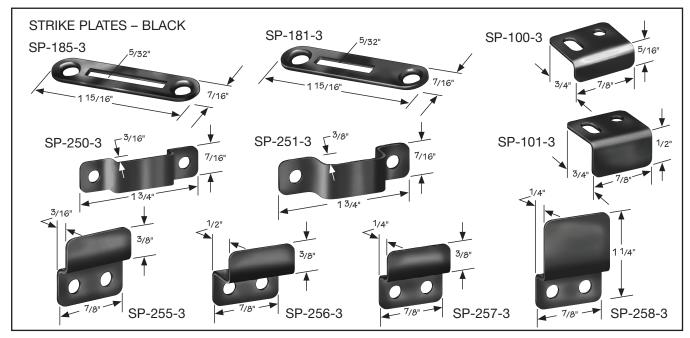
STRIKE PLATES



Need a strike plate for another lock?

CompX Timberline strike plates can be used for any CompX brand!









GLASS DOOR LOCK BORE THROUGH STYLE

- FOR SWING STYLE **DOORS**

- MOUNTS IN GLASS DOORS UP TO 3/8" **THICK**

TYPE 300 SERIES HORIZONTAL MOUNT

TYPE 310 SERIES VERTICAL MOUNT





GLASS DOOR LOCK COMPRESSION MOUNT

- NON-BORE GLASS **DOOR LOCKS**

- FULLY CUSHIONED TO AVOID GLASS DAMAGE

- MOUNTS ON **GLASS DOORS** 1/4" TO 5/16" **THICK**

TYPE 350 SERIES HORIZONTAL MOUNT

TYPE 360 SERIES **VERTICAL MOUNT**





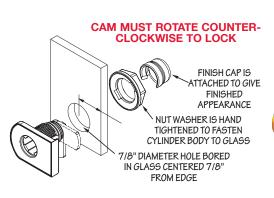
VERTICAL MOUNT


1/2"

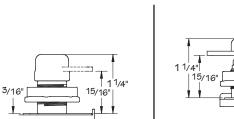
FINISH

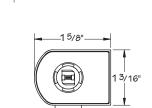
NICKEL

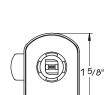
BRASS

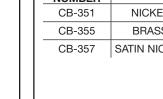












ICKEL	CB-367	SATIN NICKEL
		7/16"
1 3/16"	1 3/16"	

PART

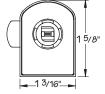
NUMBER

CB-361

CB-365

HORIZONTAL MOUNT

PART NUMBER	FINISH
CB-301	NICKEL
CB-305	BRASS
CB-307	SATIN NICKEL

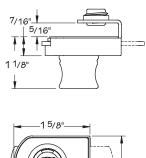


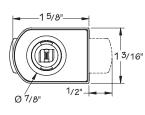
VERTICAL MOUNT

PART NUMBER	FINISH
CB-311	NICKEL
CB-315	BRASS
CB-317	SATIN NICKEL

HORIZONTAL MOUNT

PART NUMBER	FINISH
CB-351	NICKEL
CB-355	BRASS
CB-357	SATIN NICKEL






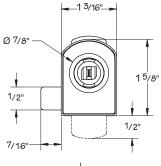




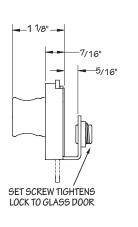
GLASS DOOR LOCK DOUBLE DOOR STYLE



TYPE 370 SERIES VERTICAL COMPRESSION MOUNT

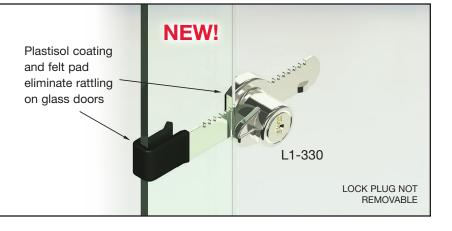


PART NUMBER	FINISH
CB-371	NICKEL
CB-375	BRASS
CB-377	SATIN NICKEL



SLIDING GLASS DOOR LOCK

- For glass 1/4" and thinner
- TA series master keyed
- Key codes 100TA 129TA, others available upon request
- Finish bright nickel



ACCESSORIES

ALLOWS CYLINDER BODIES TO BE USED WITH 3/4" THROUGH 7/8" DIAMETER HOLES AND PERMITS USE OF LOCKS IN 7/8" THICK PANELS



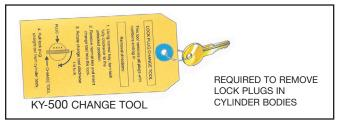
- BZ-100 Bezel Nickel
- BZ-200 Bezel Old English
- BZ-300 Bezel Black
- BZ-400 Bezel Statuary Bronze
- BZ-500 Bezel Brass
- BZ-700 Bezel Satin Nickel
- BZ-800 Bezel White

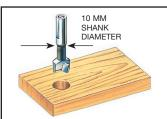


NEW!

LP-TK-03 THUMB KNOB

- FOR USE WITH ALL COMPX TIMBERLINE CYLINDER BODIES
- WORKS AS A GENERAL THUMB LATCH WHEN KEYED LOCK PLUGS ARE NOT REQUIRED, AS A SHIPPING PLUG OR AS AN INSERT FOR TESTING LOCKS DURING MANUFACTURING





DB-165 16.5MM DRILL BIT

DRILLS THE PROPER DIAMETER HOLE FOR MOST CYLINDER BODIES



CC-100 CYLINDER FINISH CAP

COVERS CYLINDER BODY DURING FINISHING BEFORE LOCK PLUGS ARE INSTALLED



SP-300 SPACER FOR 5/8" PANEL

ALLOWS CAM LOCK CYLINDER BODIES FOR 3/4" MATERIAL TO BE USED IN 5/8" THICK PANELS





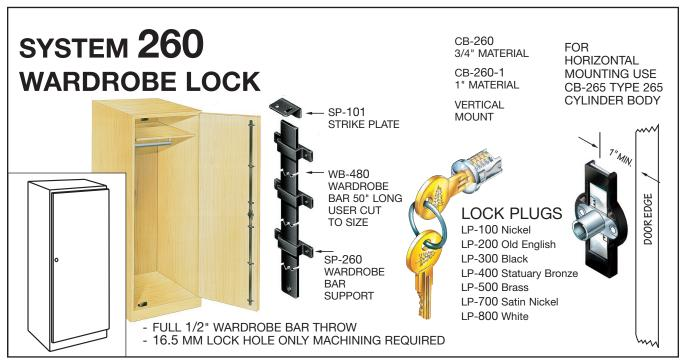
NEW! Compx Pearl



Keyless, electronic lock designed to enhance and elevate the look of furniture, lockers and cabinetry.

- Pearl can be mounted on lockers or cabinet doors or drawers – also available for locking multiple drawers
- · Pearl can be recessed or surface mounted
- Ultra thin Pearl has the lowest keypad surface height of any electronic lock
- Features programmable user codes, supervisor code and modes of operation
 programming is easy and does not require special keys or tools
- 40,000 operating cycles or five years of battery life
- 20 codes per lock: 19 user codes and one supervisor code
- Available in satin silver and matte black finishes and four keypad configurations

For more information about Pearl, visit **compxpearl.com**







StealthLock)) - Keyless, Invisible Electronic Cabinet Lock stealthlock.com

StealthLock works via radio frequency which allows wireless locking of multiple cabinet openings.

The **Transmitter Pad** broadcasts the code entered to lock or unlock the cabinet door or drawer.

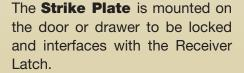


The Transmitter Pad can mount anywhere within 15 feet of the Receiver Latch without wires.

StealthLock is recommended for use on cabinets made from:

- Wood and wood products
- Phenolic Resin
- Glass









StealthLock)) - Keyless, Invisible Electronic Cabinet Lock stealthlock.com

COMPONENTS

TP-100 - Transmitter Pad

- Operates with CR2032 coin battery, included
- Low battery indicator

Available in two versions:

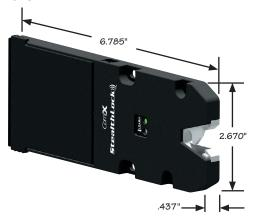
Standard – Use for most residential and general commercial applications



Dedicated – Use part number TP-150, special factory order, unique Transmitter Pad ID mates a Transmitter Pad to specific Receiver Latches. Ideal for lockers or users within close proximity of each other.

RL-100 - Receiver Latch

- Programmable using Transmitter Pad
- One required per door or drawer
- Mounts within ½" drawer suspension
- Operates with 4 AAA batteries



SP-600 - Strike Plate

- For door and drawer use
- Fits within ½" drawer suspension



TL-600 – Installation Tool Use to mount Receiver Latch and Strike Plate Included with the SL-100 and RL-110 kits

KITS

Standard version

SL-100 - StealthLock Kit

- Contains all parts necessary to lock one door or drawer
- Kit includes:
 - RL-100 Receiver Latch
 - TP-100 Transmitter Pad
 - SP-600 Strike Plate
 - TL-600 Installation Tool
 - required mounting screws

RL-110 - Receiver Latch Kit

- Contains all parts necessary to lock additional doors or drawers operated by existing Transmitter Pad
- Kit includes:
 - RL-100 Receiver Latch
 - SP-600 Strike Plate
 - TL-600 Installation Tool
 - required mounting screws

Dedicated version

SL-150 Dedicated Preprogrammed Kits

For medium to large projects

Transmitter pads and receiver latches can be programmed at the factory to a customer-provided schedule. They are then ready for installation. If needed, StealthLock's modes (passage, self-locking and single use) can be reprogrammed after installation.

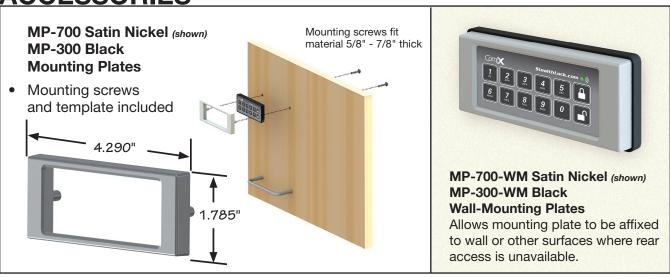
To download the *SL-150* Preprogrammed Kit: How to Order sheet, go to **stealthlock.com** or contact us for more information.



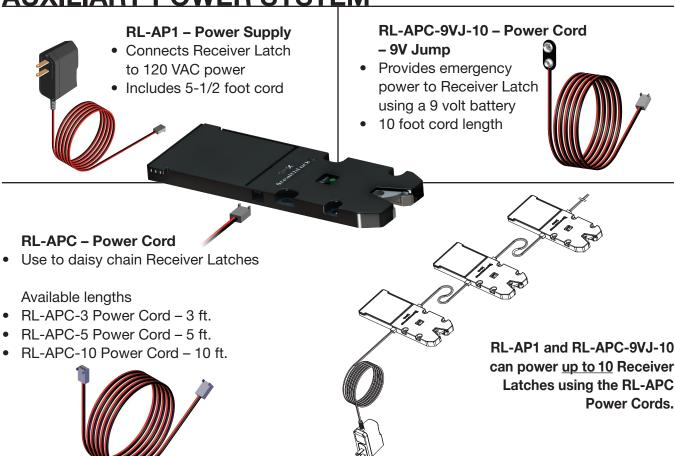


StealthLock)) - Keyless, Invisible Electronic Cabinet Lock

ACCESSORIES stealthlock.com



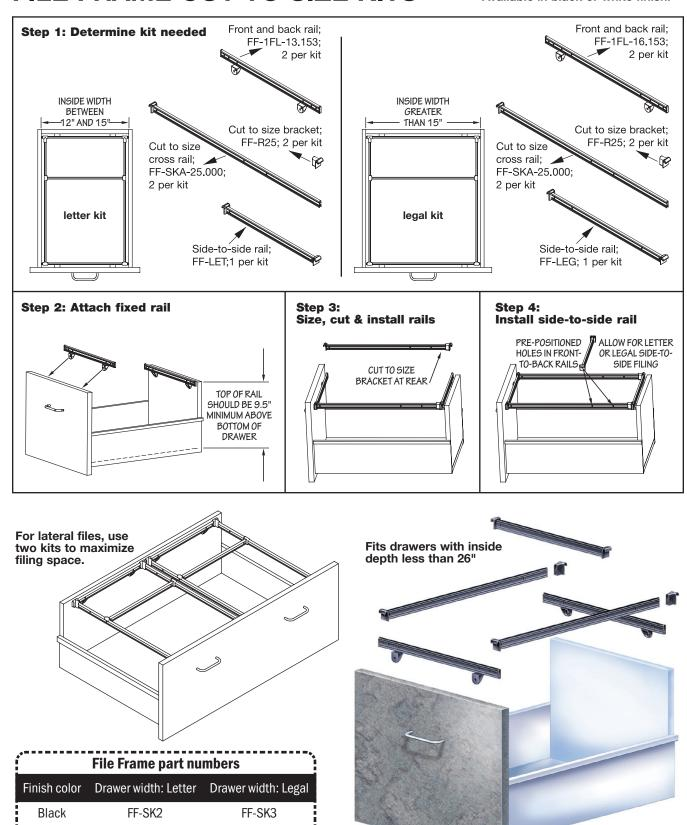
AUXILIARY POWER SYSTEM



Visit <u>stealthlock.com</u> for programming and installation videos, frequently asked questions and more







KITS CONTAIN ALL COMPONENTS NEEDED TO FILE FRONT-TO-BACK OR SIDE-TO-SIDE IN PROPERLY SIZED DRAWERS. FILE FRAME KITS CAN BE USED IN EITHER FULL WOOD DRAWERS OR METAL DRAWER BOX SYSTEMS.

FF-SK3-W




White

FF-SK2-W



FILE FRAME SYSTEM ADVANTAGES



Typical file frame corner

Great Appearance... Functional Design

- · Attractive, black or white material
- Files slide smoothly
 - Will not slide out of position when using files
 - Will not pull out when removing files
- Easy to adjust between filing configurations
- Rails snap in and out of position without tools



Fits easily into place and slides smoothly to desired lock-in filing configuration

Cost Effective, Easy to Install, and Reliability of Supply

- Easy to install using only screws
- No machining required
- No need to tape frame system in place during shipping
- Easy to purchase directly from manufacturer
- One week typical lead time



File frame generally ships within one week

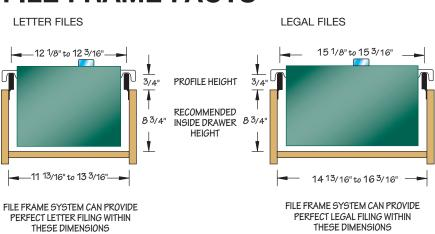
FITTED FILE FRAME SYSTEM

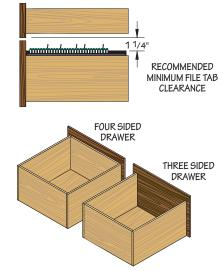
These File Frame Systems are designed specifically to your individual drawer box sizes. Fitted File Frame systems reduce labor, optimize filing capability,

reduce scrap, and enhance the look and function of your file drawers. File Frame Systems can be produced to fit any size or shape file drawer.



FILE FRAME FACTS











715 Center Street Grayslake, IL 60030 800-LOCKBAR

PH: 847-752-2600 FAX: 847-752-2420 email: timberlineorders@compx.com compx.com







Copyright 2023 © CompX Security Products

